Chapter 6

Changing Smokeless Tobacco Products and Marketing Practices by Industry

Chapter Contents

Introduction		189
Product 1	Formulation	192
Cons	umer Responses to Different Product Formats	193
	Content and Availability	
	gs	
	Target Markets	
Smol	Kers	196
Won	nen	197
	h	
Messagii	ıg	198
	g as Marketing	
Emergin	g Marketing Strategies	203
Placement		205
Positioni	ng as a Quit Aid	205
	g Availability and Access	
Price		206
Monetar	y Costs	206
Other Co	onceptions of Cost	207
Summary an	d Conclusions	207
References		209
Tables ar	nd Figures	
Table 6-1	Novel smokeless tobacco products introduced since 2001	190
Figure 6-1	Change in smokeless tobacco sales by weight class, 2002–2010, United States	193
Figure 6-2	Example of smokeless tobacco messaging emphasizing using smokeless tobacco	
	when smoking is prohibited	
Figure 6-3	Camel Snus ad promoting 7-Day Switch Challenge, 2011	199
Figure 6-4	Evolution of Camel Snus packaging, 2006–2011	
Figure 6-5	Evolution of Marlboro Snus packaging, 2007–2011	
Figure 6-6.	Universal product code designs on Camel dissolvables, 2011	203
Figure 6-7	Example of message hoard from Camel dissolvables website	204

Introduction

Cigarette markets are declining in high-income economies such as North America and Europe due in large part to effective tobacco control policies. Implementation of demand-reduction policies called for in the World Health Organization Framework Convention on Tobacco Control (WHO FCTC)—such as smoking restrictions in public spaces, enhanced health warnings, increased taxes, and increased support for smoking cessation—are likely to further constrict these cigarette markets and slow the increase in smoking in low-income countries. However, these changes also open opportunities for the tobacco industry to expand into new areas. Societal pressures discouraging cigarette use may impel smokers to use other forms of tobacco, for example. Such changes have precedent, as over time different forms of tobacco have seen changes in popularity among users (e.g., nasal snuff, pipes, cigars). Econometric analyses have examined the latent (i.e., untapped or potential) demand for smokeless tobacco (ST) in different world regions, concluding that demand would be highest in Asia and the Middle East (US\$3.97 billion), followed by North America (US\$2.82 billion) and Europe (US\$2.78 billion). Thus, there is incentive for producers to bring new products to market and to expand into areas where ST products are not currently used.

Smokeless tobacco covers a wide range of products used orally or nasally. A number of other reports^{5–11} and chapter 3 of this volume have examined the variety of ST products and their contents. This chapter will not address product variety and contents in depth, but will focus on data on marketing practices available mostly from high-income countries.

Since 2001, a number of manufacturers have introduced novel ST products that differ in numerous ways from traditional products (Table 6-1). Manufacturers have introduced products that are formulated differently (e.g., with reduced nitrosamines, in dissolvable form, spitless) and marketed differently (made available in new markets, targeted toward current smokers, contained in innovative packaging) relative to the traditional ST products in a given market. For example, introduction of snus products in the United States or South Africa would be considered novel, but emergence of new Swedish snus brands in Sweden probably would not fit this description.

Also since 2001, companies that historically had predominantly marketed cigarettes have entered the ST market. R.J. Reynolds purchased Conwood, manufacturer of Grizzly and other popular moist snuff products, in 2006. British American Tobacco began test marketing snus products in 2006. In 2009, Altria acquired U.S. Smokeless Tobacco (UST), thereby gaining control of UST's best-selling Skoal and Copenhagen brands. Philip Morris International (PMI) entered into an agreement with Swedish Match in 2009 to market ST outside the United States and Scandinavia (as of 2012, test-marketing in Canada and Russia). PMI also purchased the South African operations of Swedish Match in 2009. Consequently, a number of ST products co-branded with cigarettes have emerged, which represents an additional layer of novelty.

Table 6-1. Novel smokeless tobacco products introduced since 2001

Brand	Туре	Company	Country	Year	Still sold?
Revel	Snus	UST	United States	2001	No
Exalt	Snus	Swedish Match	United States	2001	No
Catch	Snus	Swedish Match	South Africa	2001	No
Ariva*	Dissolvable	Star Scientific	United States	2001	No
Stonewall*	Dissolvable	Star Scientific	United States	2003	No
Interval	Dissolvable	Brown and Williamson	United States	2003	No
Magne*	Snus	Swedish Match	South Africa	2003	No
Tobaccorette	Snus	Swedish Match	South Africa	2003	No
Skoal Dry	Snus	UST	United States	2006	No
Taboka	Snus	Philip Morris U.S.A.	United States	2006	No
Camel Snus	Snus	Reynolds American/Japanese Tobacco International	United States, Sweden	2006	Yes
Peter Stuyvesant	Snus	BAT	South Africa	2006	No
Lucky Strike	Snus	BAT	South Africa, Sweden	2006	No
Triumph	Snus	Lorillard/Swedish Match	United States	2007	No
Grand Prix	Snus	Lorillard/Swedish Match	United States	2008	No
Tourney	Snus	Liggett Group/Snus AB	United States	2007	No
Marlboro Snus	Snus	Philip Morris U.S.A.	United States	2007	Yes
General	Snus	Swedish Match	South Africa, United States, Canada	2008	Yes
Catch Dry	Snus	Swedish Match	South Africa	2008	No
du Maurier	Snus	Imperial Tobacco (BAT)	Canada	2008	No
Pall Mall	Snus	BAT	Sweden	2009	No
Camel Orbs	Dissolvable	Reynolds American	United States	2009	Yes
Camel Sticks	Dissolvable	Reynolds American	United States	2009	Yes
Camel Strips	Dissolvable	Reynolds American	United States	2009	Yes
Skoal	Snus	UST	United States	2010	Yes
Zip	Snus	West African Tobacco	Nigeria	2010	Yes
Marlboro Sticks	Dissolvable	Philip Morris U.S.A	United States	2011	Yes
Skoal Sticks	Dissolvable	UST	United States	2011	Yes
Marlboro	Snus	Swedish Match	Sweden	2011	Yes
Ettan	Snus	Swedish Match	United States	2011	Yes

^{*}Star Scientific discontinued its dissolvable products in early 2013. Abbreviations: UST = U.S. Smokeless Tobacco Company; BAT = British American Tobacco.

Note: This table is intended as an overview of novel products introduced; it is not necessarily comprehensive as there is no formal mechanism on a global scale for reporting new smokeless tobacco products.

The tobacco market into which these novel products are being launched is influenced to a certain extent by the success of traditional tobacco control activities, such as smoke-free environments, high cigarette taxes, and increased awareness of the health effects of tobacco use. Downwell Smokeless tobacco products have engendered controversy within the tobacco control community. Some public health advocates see ST as a substitute for cigarettes and a bridge to quitting, whereas others view it as a step toward smoking and a perpetuator of nicotine addiction through multiple product use. These views are not necessarily mutually exclusive. Some models of the population impact of ST suggest that increased promotion of ST could draw smokers away from cigarettes with minimal offsetting use by non-smokers, former smokers, or youth. Other models suggest that even aggressive ST promotion may have no public health benefits.

In the United States, the Family Smoking Prevention and Tobacco Control Act gives the U.S. Food and Drug Administration (FDA) the authority to regulate the marketing of tobacco products to protect public health. The Act specifically prohibits "modified risk" claims for tobacco products in the absence of a marketing order from FDA. The Act also instructs that FDA only issue a marketing order if the applicant has met certain conditions, including a demonstration that the novel product will result in significantly reduced harm for tobacco users and will benefit the health of the population as a whole. ^{19,20} A recent Institute of Medicine report provides a broad framework for thinking about the evaluation of such claims, but there is not yet a scientific consensus about the specific methods to be used or the threshold of evidence that should be required. ²¹

Understanding potential users of products is the realm of consumer psychology, which integrates behavioral and social sciences to understand the purchasing behaviors of specific segments of the population and methods to enhance these behaviors. Amarketing can be viewed in part, then, as the practical application of consumer psychology. Traditionally, marketing is conceived as a mix of "4 P's": product, price, placement, and promotion—that is, products are designed to meet consumer needs at a desirable price and are promoted effectively using multiple communication channels in places where consumers can interact with the product. This chapter explores the available research on the changing ST market, focusing primarily on the marketing of ST in new forms and in new ways, and how these influence the appeal of such products to consumers. The chapter is framed around these four primary aspects of marketing as they relate to the changing ST market: product, promotion, placement, and price.

Product

The characteristics and performance of a product can greatly influence its overall attractiveness. Smokeless tobacco products can be differentiated from one another most clearly in terms of product design, which may be tailored to achieve chemosensory effects and nicotine delivery targets and paired with marketing to appeal to varied subpopulations (women, youth, African Americans, people of low socioeconomic status). Over the past two or three decades, there has been substantial innovation in the ST market, particularly in North America and Sweden. In this section, we focus on three key areas that are likely to influence the attractiveness of novel ST products: product formulation, nicotine content and availability, and flavorings.

Product Formulation

An obvious difference among ST products is the form in which the products are presented for use. The tobacco in individual products can range from simply dried, cured tobacco leaves cut or torn in various ways, to moistened, fermented tobacco strips, to finely powdered dry tobacco. At present, most ST consumed in the United States is in the form of moist snuff, which is fermented, whereas in Sweden most ST is in the form of non-fermented, pasteurized Swedish snus. In both countries, loose product dominates, though portioned forms are growing in popularity. More novel ST formulations, available in the United States, include powdered tobacco compressed into different shapes, such as tablets, sticks, or thin strips.

Portioned pouch products were introduced in Sweden in the 1970s and in the United States with Skoal Bandits in 1983. These products were explicitly developed to be easier to use, neater, and more appealing to novice users. ^{24,25} In Sweden, pouches generally come in two forms: original, where the pouch is moistened and appears brown; and white, which is not premoistened and appears white. Three sizes (mini [0.5 g], normal [1 g], maxi [approximately 1.7 g]) are available. U.S. smokeless tobacco manufacturers began introducing products patterned after Swedish snus in the early 2000s, and as of 2011, Marlboro Snus, Skoal, General, and Camel Snus were in national distribution. In all cases, U.S. snus products have been introduced in portioned pouches, similar to the Swedish white portioned format. In 2012, Camel Snus was available in two portion sizes (approximately 0.5 g and 1.0 g). Swedish and U.S. snus products differ in nicotine levels and pH, and studies have even shown regional variation among U.S. snus products. ^{5,8,26} (Information on toxicant levels is provided in chapter 3.)

Compressed formulations of powdered tobacco specifically designed to dissolve in the mouth are among the ST products that have emerged in the United States during the 2000s. Two early examples, which are no longer available on the U.S. market, are Star Scientific's Ariva (introduced in 2001) and Stonewall (introduced in 2003). In 2009, Reynolds American introduced three dissolvable tobacco products, Camel Orbs (a lozenge), Camel Sticks (a thin, 4-inch stick), and Camel Strips (a thin, rectangular sheet). In 2011, Philip Morris U.S.A. and UST introduced Marlboro and Skoal Sticks, respectively, which consist of a small amount of finely milled tobacco applied to a toothpick-sized wooden dowel. Such products have attracted considerable concern because of their physical similarity to confectionary products and the ease with which use can be concealed, potentially making them attractive to youth.²⁷ An additional concern with such products is accidental ingestion by young children, which happens most commonly with cigarettes, followed by traditional smokeless tobacco.²⁸ To date, analyses of poison control center data find little evidence of specific problems with the ingestion of dissolvables,²⁹ although it is unclear how much of the apparently low rate of accidental ingestion of dissolvables can be attributed to their low prevalence of use or to the appeal and safety of their packaging for children.

Novel products typically weigh less (net weight of product, without packaging) than traditional snuff products, thus data tracking ST sales can only give hints about sales trends. For example, in the United States, moist snuff is typically packaged in approximately 1.2-ounce (oz) (34.0 g) cans. In contrast, a tin of Camel Snus weighs about 0.32 oz; a box of Ariva weighed about 0.34 oz. Data from 2002–2010 reported to the U.S. Federal Trade Commission (FTC) show changes in sales of ST by the size of package (Figure 6-1; package sizes up to 5 oz shown only, as these are the most common). Sales of

ST products sold in units weighing less than 1 oz (which would include most novel ST products) grew more than sixfold between 2002 and 2010. In 2010, disclosures of product-level data for sales of snus and dissolvables were required. Snus sales in that year totaled 61.3 million units, 99.9% of which were less than 1 oz in size.³⁰ Among ST products weighing less than 1 oz, snus made up over one-third (37%) of ST sales in 2010.

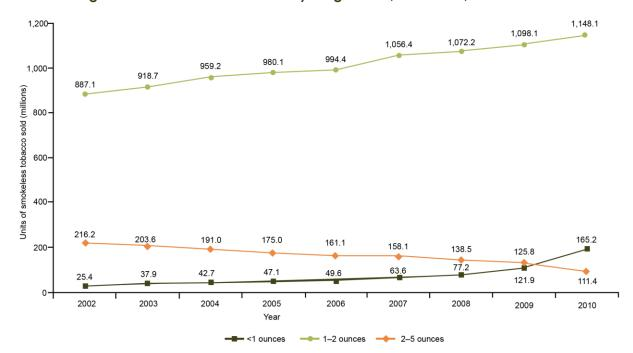


Figure 6-1. Change in smokeless tobacco sales by weight class, 2002–2010, United States

Source: U.S. Federal Trade Commission 2012 (30).

Consumer Responses to Different Product Formats

Research comparing consumer responses to novel ST products with responses to conventional cigarettes or nicotine replacement products has yielded varying results. One study of Ariva found that it was preferred by smokers over a pure pharmaceutical nicotine lozenge. A different study showed that novel ST products had drug effects, liking measures, and nicotine-withdrawal symptoms similar to those of pharmaceutical lozenges, and use of pharmaceutical lozenges resulted in lower craving scores than those observed with one of the novel tobacco products. Examinations of biomarkers found evidence that users of the novel products had been exposed to as much nicotine as in the pharmaceutical lozenges, but there was little evidence of exposure to nitrosamines. Carpenter and Gray found that use of Ariva and Stonewall was associated with a reduction in cigarette consumption and an increase in intentions to quit among smokers who received these products compared to the smokers who didn't receive them.

An emerging theme from research on use of novel ST products is that sampling of different types of ST products may be important in assessing appeal to cigarette smokers. Hatsukami and colleagues showed that after 2 weeks of sampling oral products (General snus, Camel Snus, Marlboro Snus, Ariva,

Stonewall), smokers rejected General snus, and showed no significant preference for any of the other products (i.e., about 25% chose to use each of the products other than General). When the smokers quit smoking, those using Camel Snus reported greater relief of cravings and withdrawal symptoms compared to those using other oral products. O'Connor and colleagues³⁶ showed that when smokers not intending to quit were allowed to sample multiple products (Stonewall, Marlboro Snus, Camel Snus, Commit lozenges) simultaneously for 1 week followed by 1 week of preferred product use, the smokers most preferred the pharmaceutical nicotine lozenge and least preferred Stonewall. Interestingly, in the 2011 relaunch of Camel dissolvables, Reynolds American offered a variety pack containing all three versions of the product, presumably so consumers could try all three with less investment to find a type that suited them. This is also consistent with approaches used by UST to attract new users to Skoal Bandits: One-on-one sampling was identified as the "number one objective" for sales staff.³⁷

Nicotine Content and Availability

Nicotine is the *sine qua non* for tobacco use in any form. The form of the product may have distinct effects on the form of nicotine (bound vs. free nicotine) and its delivery to the body. A prime example is the manipulation of acid/base chemistry to affect the proportion of free nicotine in the mixture, which impacts systemic absorption. Specifically, free nicotine is readily absorbed across mucous membranes, leading to rapid uptake into the brain, thus enhancing centrally mediated nicotine reward. Manufacturers can use buffering agents and salts to raise pH and thereby raise the level of free nicotine in a product (or use these agents to lower pH and lower the amount of free nicotine). Lauterbach and colleagues note that the measurement of free nicotine in ST may be complicated by other elements of the mixture (such as salts, pectins). Makers of custom-made products also manipulate the pH of their products when they add alkaline substances such as punk ash and slaked lime (calcium hydroxide) to products such as iqmik (used by Alaskan Natives), South African custom-made snuff, betel quid, and mawa. In manufactured products, there may be tiers of products at different pH levels. 37,40

Variation of product pH (and thus free nicotine) was central to the "graduation" strategy pursued by UST in the 1980s.³⁷ Low-pH, low-nicotine products (e.g., Skoal Bandits) introduced novice users to product use, and as they developed tolerance to nicotine and experienced other effects, users would gravitate toward increasingly higher nicotine products, such as Skoal Fine Cut, and eventually to Copenhagen. One UST ad campaign explicitly stated: "Sooner or later, it's Copenhagen. It satisfies." UST was not alone in this approach of multiple product offerings: Pinkerton Tobacco and Conwood offered similar opportunities for graduation.³⁷

Relatively few studies, however, have directly examined whether levels of free nicotine in ST influence how attractive a product is to consumers. Alpert and colleagues⁴¹ linked reported free nicotine levels to ST prevalence and market sales data, and concluded that "changes in design, as reflected by variation in free nicotine associated with pH or tobacco leaf, or both, have enhanced the ease and uniformity of dosing,"^{41,p,332} which likely contributes to growth in sales of moist snuff. Fant and colleagues⁴² and Kotlyar and colleagues³² showed that product pH appeared to relate to the level of nicotine absorbed. Subjective measures of product strength and satisfaction also followed a similar pattern. Kotlyar's study included Ariva, Revel, and Stonewall, all of which delivered less nicotine and had lower scores of subjective effects than Copenhagen moist snuff.

As novel ST products emerge and are promoted to smokers, there is concern that snus-type products sold in the United States and South Africa, having been shown to contain much lower free nicotine, 8,43 may not relieve nicotine craving and may promote dual use. Indeed, Hatsukami and colleagues³⁵ showed that among smokers who abstained from smoking and switched to ST, products with lower nicotine levels did not suppress smoking behavior as well as products with higher levels of nicotine. Yet a separate study shows that products with higher nicotine levels may be more likely to be misused or cause dependence.⁴⁴

Flavorings

Smokeless tobacco preparations may range from simple unflavored tobacco to tobacco with added flavorants (such as wintergreen, apple, bourbon) to more complex mixtures of tobacco with additional plant materials (herbs, spices, leaves, nuts).

In North America, traditional chewing tobacco is either unflavored or incorporates some sweetener (e.g., molasses). Moist snuff traditionally was available unflavored or with the addition of wintergreen (methyl salicylate). This began to change in the 1970s, however, as UST and others introduced moist snuff products with a far greater variety of flavors, including citrus, berry, apple, bourbon, and spice. In Sweden, common Swedish snus flavorants include mint/wintergreen, licorice, juniper berry, and eucalyptus. The flavors used in snus products in South Africa include coffee, tropical fruits, mint, and eucalyptus. Emerging dissolvable tobacco products have been marketed with flavors including mint and coffee. Chemical analysis of Camel dissolvables identified flavorants such as coumarin, vanillin, and cinnamaldehyde, along with sweeteners such as sorbitol and xylitol. As of September 2009, FDA regulations banned the use of characterizing flavors other than menthol in cigarettes but not in other tobacco products, including smokeless tobacco.

The issue of flavors with oral ST products adds another dimension to exposure assessment because the flavorants themselves are ingested along with the tobacco. Chen and colleagues⁴⁵ measured the mint and wintergreen contents of leading U.S. moist snuff products and showed that these products contained far more of these flavorants than are found in hard candies; a typical ST user could ingest up to 12 times the acceptable daily level. Additionally, ST products may contain additives prohibited for use in food. For example, coumarin, identified in Camel Mellow Orbs, ⁴⁶ is banned as a food additive due to its liver toxicity.

Promotion

Advertising and promotion are the most visible methods for fostering the growth of a market and attracting new customers, often through creating a specific brand image (i.e., glamour, sophistication, ruggedness, convenience, use of the latest technology). Marketing messages can underscore desirable design features, such as flavorings, ease of use, and nicotine delivery, potentially increasing products' attractiveness. New marketing approaches helped revive the snus market in Sweden beginning in the late 1960s. At the time, the median age of Swedish snus users was over 40 years, but new product development and intensive promotion by Swedish Match increased snus use among young Swedish men, so that by 1973 the median age of Swedish snus users had declined to 30 years. In 1999, Swedish Match divested its cigarette business to focus on other tobacco products, primarily Swedish

snus and cigars.⁵² In the United States, UST aggressively promoted moist snuff starting in the mid-1970s in an attempt to reach a younger market and combat declines in use over the course of the early 20th century.^{37,53} This strategy was successful, as ST use among young men increased ninefold between 1970 and 1987.^{54,55} In 2010, the major U.S. smokeless tobacco companies spent US\$257,879,187 advertising and promoting moist snuff, and an additional US\$57,394,000 advertising and promoting snus. In terms of return on investment, these companies spent \$0.11 in advertising and promotion for every \$1.00 in sales of moist snuff, and \$0.70 for every \$1.00 in snus sales.³⁰

Evolving Target Markets

A key way for manufacturers to grow the ST market is to attract new groups of users. Mejia and Ling⁵⁶ have reviewed tobacco industry documents examining U.S. smokeless tobacco user characteristics dating back to the 1960s. They note that historically, ST use was concentrated in low-income, less-educated, white males, though an increase in use was observed in the 1990s among more active males engaged in outdoor activities such as hunting and fishing. Product marketing in the 2000s sought to expand beyond these traditional groups and attract more upscale, urban, and female users. Since about 2010, the ST industry has shifted its magazine advertising from men's sporting magazines to magazines with more general readership,⁵⁷ presumably in an attempt to broaden the appeal of ST beyond white males.

Smokers

One potential user group of interest is current cigarette smokers, who are already familiar with tobacco use (and addicted to nicotine). Smokeless tobacco manufacturers, at least in the United States, have been targeting smokers for the past few decades. For example, advertising for Skoal Bandits in 1983 encouraged smokers to "Take a Pouch, Not a Puff." Marketing to smokers increased with the proliferation of workplace and public space smoking restrictions in the United States through the 1980s and 1990s.

Reviews of tobacco industry documents reveal the extent of the research the industry conducted on developing ST products that could attract smokers. These reviews note that while manufacturers initially considered capturing those smokers who might otherwise quit smoking and converting them to ST alternatives, the manufacturers eventually refocused on promoting products designed to support temporary abstinence in situations where smoking was restricted. Some manufacturers accomplished this through the development of line extensions (e.g., Marlboro cigarettes, Marlboro Snus). In addition, the tobacco industry has advertised these products as alternatives to cigarettes in locations where they are otherwise prohibited and has also packaged these non-combustible and ST products in a manner that closely resembles the size and shape of cigarette packs. The potential effect of this approach, then, could be to undermine the impact of smoke-free laws on cigarette consumption by allowing for use of ST products in smoking-restricted environments. The original test markets for snus-like products (such as Camel Snus, Taboka) occurred in cities that had recently enacted smoke-free regulations.

Use of cigarette brand names to sell ST products is presumably aimed at smokers. In branding, the name carries with it a set of associations beyond the product characteristics, implying a certain level of quality and conveying a certain image.^{60,61} Branding can communicate "a series of attachments and associations

that exist over and beyond the objective product."^{61,p.745} That is, if someone self-identifies as a Marlboro cigarette user, then trying a Marlboro-branded snus product may seem more consistent with that identity than using another brand, such as Skoal.

Women

Historically, in the United States and in Scandinavia, ST has been used primarily by men. In Scandinavia, product developers have been explicitly targeting women with product innovations and attractive packaging since 2008, which may have contributed to an upward trajectory for Swedish snus use among women compared to stable levels among men. In the United States, use of ST by women remains very low (<1%), and studies show that men are far more interested in trying newer ST products (e.g., Taboka, Camel Snus) than women are. Nonetheless, there are regional pockets with substantial use of ST by women (e.g., Alaska, Mississippi). In some parts of South Asia and Africa, use of ST products is equally common among women and men, and in some cases ST use is more common than cigarette smoking among women, whereas smoking is much more common than ST use among men. The international experience demonstrates that, given the right context and product, ST products can appeal to women.

Youth

Although no tobacco manufacturer publicly acknowledges targeting youth, capturing this market is essential for the future sustainability of the ST enterprise, just as it is for cigarettes. ^{49,69,70} Morrison and colleagues⁷¹ showed that ST advertising in U.S. magazines with substantial adolescent readership had increased over time, consistent with the observed shift away from men's sporting magazines to those with broader readership.

Adolescents can become dependent on ST just as they can on cigarettes. According to DiFranza and colleagues, ⁷² adolescent snuff users report levels of dependence similar to those of cigarette smokers with comparable histories of use; more than 50% of adolescents with less than 100 lifetime uses of either product reported at least one dependence symptom, whereas over 90% of those with more than 100 lifetime uses reported at least one symptom. Swedish youth report similar patterns, as well as particularly high dependence and withdrawal among dual users. ⁷³ In the United States, UST aggressively promoted low-nicotine products to young people starting in the mid-1970s in an attempt to graduate these new users to higher nicotine products as they become more dependent on nicotine. ³⁷

A number of public health advocates have expressed concern about the appeal of novel ST products to youth. Regarding snus, attractive advertising and packaging have been a particular concern; for dissolvables, an additional issue has been their similarity to confections. Studies examining youth awareness of, interest in, and use of novel ST products are few, however. Data from one survey indicate that 29% of young adult men (aged 18–25 years) living in test market cities had tried snus. A study of 18- to 30-year-old smokers in Canada showed that two-thirds would be willing to try ST (Marlboro Snus, du Maurier, Copenhagen, or Ariva), with du Maurier snus rated most appealing (du Maurier is a leading Canadian cigarette brand).

Of particular concern is whether novel products could initiate adolescents to nicotine use, leaving them more likely to try and eventually adopt cigarette smoking. Evidence for such "gateway" effects of ST is mixed, with Swedish studies consistently showing no significant effect. Gett. Some U.S. studies how increased likelihood of smoking subsequent to ST use, but others show no effect. Sach This inconsistency in patterns across countries points to the complexities of carrying evidence across national and cultural borders. As Rosendahl and colleagues note, he parental modeling of tobacco use can also be important. In Sweden, where more men use snus and more women smoke, adolescent smoking was predicted by parental smoking but not parental snus use, whereas adolescent snus use was predicted by parental snus use. The lack of "gateway" effects seen in Sweden may, in part, be a result of the greater adoption of ST use by adults, who are modeling this behavior for youth, in addition to other potential contributors such as Sweden's ban on tobacco advertising and increased taxation of tobacco products. In the United States, smoking is far more common and remains more socially accepted; however, snus use as a precursor of smoking is a potential concern. Another possible contributor to the observed difference in gateway use patterns is the difference in product formulation (discussed earlier)—lower nicotine levels in "starter" brands may prime users for either higher nicotine ST products or for cigarettes.

Messaging

As target markets for ST products have evolved, so have the messages and themes used to promote them. Mejia and Ling⁵⁶ note that, whereas earlier messaging for traditional moist snuff was directed toward men and emphasized rugged masculinity, messaging for novel snus products centers on enjoyment of indoor activities where smoking is prohibited and is couched in imagery that emphasizes trendiness, urbanity, and sophistication for both men and women. Timberlake and colleagues⁸⁸ confirmed this in a content analysis of Camel Snus advertising during the years 2007 to 2010. They noted that in 2009, themes of temporary substitution were supplanted by the "Break Free" campaign, which provided more ambiguous messages tied to freedom, independence, and behavior change. Since that paper was published, Reynolds American appears to have married the two types of messaging, timing major campaigns to coincide with New Year's Day 2012 (New Year's is a peak time for quit attempts among smokers) and with the implementation of a May 2011 smoking ban in New York City public parks (Figure 6-2). In 2011, Reynolds American launched a 7-day switching challenge, suggesting that the company may begin to encourage full substitution of snus for cigarettes (Figure 6-3). Reynolds American and Star Scientific have employed similar themes for their dissolvable tobacco products.

Figure 6-2. Example of smokeless tobacco messaging emphasizing using smokeless tobacco when smoking is prohibited






Figure 6-3. Camel Snus ad promoting 7-Day Switch Challenge, 2011



Packaging as Marketing

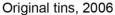
Packages can serve as key aspects of tobacco marketing, both by reinforcing brand imagery communicated through other media, and by serving as a communication vehicle at the point of sale. ⁸⁹ Packaging has become a more central marketing tool as other communication vehicles such as billboards, magazines, and mass media have been restricted or eliminated. Cigarette manufacturers use colors (e.g., dark versus light), images (healthy, sexy, serious) and words (full-flavored, light, mild, smooth, natural, low tar) to communicate specific product features to consumers. ^{69,90,91} Industry documents reveal that manufacturers pay careful attention to the messages conveyed by packaging. ⁶⁰ As noted by a Philip Morris executive: "Our final communication vehicle with our smoker is the pack itself. In the absence of any other marketing messages, our packaging ... is the sole communicator of our brand essence. Put another way—when you don't have anything else—our packaging is our marketing." ^{92,p.ii73}

Outside the United States, promotion of novel ST products in new markets (e.g., Tobaccorette and Lucky Strike snus in South Africa) has also tended to emphasize ability to use the novel product in place of cigarettes (Figure 6-2).

Packaging innovations can also play a role in the appeal of a product, ⁶⁰ especially in high-income countries. In the United States, efforts to market ST to smokers have been accompanied by increased attention to attractive packaging. For example, Camel Snus has come in three different packaging configurations over time: originally a round tin, later an oblong tin, and finally an embossed metal tin with a design incorporating the newly required front-of-package health warning (Figure 6-4). Smokers may have been more explicitly considered in the design of Marlboro Snus, which comes in both round tins and cardboard sleeves (containing fewer sachets) that can be carried along with cigarettes (Figure 6-5). Reynolds American has also encouraged consumers to engage with the company in creating attractive packaging for both cigarettes and smokeless tobacco. ^{93,94} In low- and middle-income countries manufacturers have also introduced innovative packaging to make sale and use more convenient. In India, for example, the gutka industry promotes a packaged, ready-to-use product based on a traditional custom-made product.

Figure 6-4. Evolution of Camel Snus packaging, 2006–2011







Redesigned tins, 2009



Redesigned tins, 2010

Source: Photos courtesy of Maansi Bansal-Travers, Roswell Park Cancer Institute.

Figure 6-5. Evolution of Marlboro Snus packaging, 2007–2011



Taboka (test product), 2007



Brand changed to Marlboro and redesigned, 2007



Marlboro Snus redesign, 2009

 ${\it Source: Photos \ courtesy \ of \ Maansi \ Bansal-Travers, \ Roswell \ Park \ Cancer \ Institute.}$



Marlboro Snus redesign, 2011

Camel's dissolvables line has been at the forefront of packaging innovation, using plastic shell cases with unique opening mechanisms on the initial release, designed to be child resistant. The 2011 relaunched products have gone a step further, coming in distinctive matching containers and available in a variety pack. Also of note is the inclusion of Camel imagery on the package's Universal Product Code (UPC) (Figure 6-6). Embedding images in UPCs is an emerging trend in marketing, which could increase in prominence on tobacco products as other avenues for communication are restricted or packaging of tobacco products becomes standardized.



Figure 6-6. Universal product code designs on Camel dissolvables, 2011

Source: Photo courtesy of Maansi Bansal-Travers, Roswell Park Cancer Institute.

Emerging Marketing Strategies

The evolution of technology has created opportunities for innovative forms of product marketing, and the ST industry has taken advantage of the Internet and other emerging marketing practices to increase interest in its products. In the last decade, stealth marketing has become an important strategy to increase product awareness. Stealth marketing typically involves spreading information about a product among consumers who are not aware that they are being marketed to or do not know that the person spreading the information is an agent or employee of the company or a consumer compensated for their activity. Other emerging strategies include viral marketing (a marketing technique that uses pre-existing social networks and technologies to increase product sales and brand awareness through self-replicating, much like the spread of a virus), celebrity endorsements, product placements, and "brand pushers," all of which try to "catch people at their most vulnerable by identifying the weak spot in their defensive shields." Some of these practices—particularly when the relationship with the company is not disclosed, or the practice is otherwise deceptive, intrusive, and/or exploitative of consumers—can be regarded as unethical.

Freeman and Chapman⁹³ have noted that such activities have the potential to erode the impact of advertising restrictions on tobacco products. Accumulating evidence points to an increasing Web presence by tobacco companies, as well as consumers sharing user-generated content that is pro-tobacco (which may or may not be spurred on by the tobacco industry). A formal analysis of message board content posted on the website for Camel Snus showed that the board helped create a community of users who could share use experiences, and that the message board also served a marketing function by gathering information on consumer responses in the test markets. Reynolds American maintains websites for Camel Snus and Camel dissolvables, with evolving content that includes message boards, frequently asked questions, contests, and testimonials (Figure 6-7). In the past, website users have been asked to design new signature flavors and packages for Camel cigarettes, and a 2011 website feature allows users to custom design a snus tin.

Figure 6-7. Example of message board from Camel dissolvables website



204

Placement

Positioning as a Quit Aid

Some have argued that ST, particularly snus-type products and dissolvables, could play a role in smoking cessation. ^{15,105,106} In Sweden, some studies have found that men have used snus to quit smoking, although there is not enough evidence to demonstrate that snus would be an effective cessation aid. ^{78,107–110} In fact, the development of pharmaceutical nicotine gum was inspired in part by Swedish submariners who used snus to alleviate nicotine withdrawal when unable to smoke. ¹¹¹ However, in the United States, evidence for smokers' use of ST as a means to successfully quit smoking is mixed. ^{112–114} Novel ST products have not been promoted directly as cessation aids. In many countries, including the United States, doing so would require manufacturers to go through a pharmaceutical approval process and provide strong evidence of their effectiveness for cessation. However, Ariva was packaged in pharmaceutical-type blister packaging and was sometimes shelved behind pharmacy counters near nicotine replacement products.

Increasing Availability and Access

Another marketing approach is to increase the availability of products, making access to them much easier. This is best illustrated by attempts by snus manufacturers to convince the European Union (EU) to lift its ban on the sale of moist snuff/snus (except in Sweden, which is exempt from the ban). Snuff sales are also banned in New Zealand, Australia, Turkey, Israel, Taiwan, Thailand, Singapore, Hong Kong, and the UAE, 11,115 but there have not been similarly strong public pushes to lift those restrictions. The EU ban, enacted in 1992, has been criticized by some for restricting access to a class of ST products that may be less toxic (that is, Swedish snus) while permitting sales of cigarettes and other forms of oral tobacco that have been associated with high toxicity and disease risks (e.g., gutka). The European Commission (EC) directed its Scientific Committee on Emerging and Newly Identified Health Risks to review the health effects of ST products. The committee concluded that:

STP [ST products] are addictive and their use is hazardous to health. Evidence on the effectiveness of STP as a smoking cessation aid is insufficient, and relative trends in progression from STP into and from smoking differ between countries. It is thus not possible to extrapolate the patterns of tobacco use from one country where oral tobacco is available to other countries. 117,p.5

In the end, the committee did not recommend either relaxing or lifting the ban. On December 19, 2012, the EC adopted its proposal to revise the Tobacco Products Directive (see chapter 10).

Another approach to increasing ST use is to introduce ST products into markets where they have been used rarely or not at all. Manufacturers such as BAT, PMI, and Swedish Match have attempted to introduce snus products in such markets as South Africa and Canada. South Africa provides an interesting example of this process. South Africans, particularly black women, traditionally used handmade ST preparations (commonly nasally), although a few manufactured products were available. In 2004, Ayo-Yusuf and colleagues noted that a recently introduced snus-like product (Tobaccorette) had a low percentage of free nicotine available for absorption compared to more

traditional products. In 2006, BAT introduced snus products using familiar cigarette brand names, Peter Stuyvesant and Lucky Strike, into the South African market. Although there are no published data on consumer perceptions or snus usage estimates, a national survey in 2007 showed that only 1.6% of South African ST users surveyed reported using snus (Olalekan Ayo-Yusuf, personal communication, 2013). These few events and findings point to the need for greater monitoring and more research on marketing practices in low- and middle-income countries.

Price

Monetary Costs

Cost is often a significant factor in whether consumers will be interested in using a product. Depending on the jurisdiction, ST is taxed in various ways; tax authorities can apply a *specific* tax (per package or by weight) or an *ad valorem* tax (see chapter 5 for greater detail). In most cases, ST costs less per unit dose than cigarettes.

Tax is not the only driver of effective price paid by consumers; manufacturers can also influence product price. In the United States in 2008, according to the FTC, tobacco companies reported spending a record US\$324.6 million on ST price discounts ("payments made to smokeless tobacco retailers or wholesalers in order to reduce the price of smokeless tobacco to consumers"^{30,p,3}). Although companies spent less in 2010 (US\$95 million), price discounts continued to be the single largest expenditure for ST advertising and promotion, amounting to more than one fifth (21.4%) of all ST advertising costs. Tactics such as price discounts can soften the impact of tax increases at the retail level, blunting their effect on consumption.

Another way tobacco companies can alter the monetary cost to consumers is to offer tiers of products at different price points. This became an established practice in the cigarette market in the 1980s, primarily in response to increasing tobacco taxes, ¹¹⁹ and discount brands appear to be used most by more-dependent smokers of lower socioeconomic status. ¹²⁰ U.S. smokeless tobacco companies also have pricing tiers: UST offers both premium (Skoal, Copenhagen) and discount (Red Seal) brands, as does American Snuff (Grizzly and Kodiak vs. Cougar). Premium brands tend to be most commonly used by adolescents, whereas discount brand users tend to be older. ^{121–124} Smokeless tobacco manufacturers have tended to introduce novel ST products at a premium price point. ¹²⁵

With novel ST products, a barrier to entry can be the cost of trying them, since consumers may be reluctant to spend money on a product they may not like. Thus, free trials and sampling are often important to fostering initial use of the product. Free sampling, particularly on college campuses, was a key component of UST's product promotion strategies in the 1980s and 1990s. U.S. data show dramatic increases in free samples of ST in the years 2002 to 2008—a 719% increase in free samples of units weighing less than 1 oz (which would include most snus and dissolvable products). Free sampling was important to the initial launch of Camel Snus, and a free variety sampler pack of Camel dissolvables was available with the purchase of a Reynolds American—branded tobacco product on initial launch. Sampling and initial trial experiences can then diffuse through a user's social network, increasing sales (i.e., contagion). Therefore, providing free samples can be viewed as an investment in future sales potential if a sufficient number of users adopt the product.

Other Conceptions of Cost

Price can be conceptualized as broader than simply monetary costs and may include social perception and perceived risks and benefits of use. Understanding consumers' knowledge, attitudes, and beliefs about ST, then, is important to projecting product appeal. Several studies have found that consumers incorrectly believe nicotine causes cancer on that ST products are as dangerous as cigarettes, if not more dangerous. Surveys have attempted to tap consumer interest in novel products, usually couched in terms of their risk relative to smoking. Timberlake noted that 13% of California smokers were receptive to substituting ST for cigarettes, whereas similar studies in Australia and New Zealand show one-half and one-third of smokers in those countries, respectively, were receptive to substitution. Shiffman and colleagues described a smoking substitute as either a nicotine-based product or a tobacco-based product, finding that U.S. smokers generally preferred the former to the latter. Up to 75% of smokers in Edmonton, Canada, were willing to try a hypothetical oral tobacco product described as 99% less hazardous than smoking.

Social norms can represent a powerful influence on behavior. This concept underlies the tobacco control strategy of denormalization, which has resulted in significant gains in terms of reduced smoking prevalence (particularly among adolescents), increased support for smoke- and tobacco-free environments, greater voluntary adoption of smoke-free homes, and support for regulation of the tobacco industry. However, the denormalization of cigarette smoking also leads to greater stigmatization of smokers. However, the denormalization of cigarette smoking also leads to greater stigmatization of smokers. This may present a marketing opportunity for novel ST products: Because use of ST, particularly spitless forms, is less visible to others, it may carry less social stigma than smoking, thus making ST increasingly more attractive to smokers. Reynolds American's 2011 Camel Snus campaigns touch indirectly on this issue in their use of tag lines like "Smoke-Free. Spit-Free. *Drama-Free*" [emphasis added].

Summary and Conclusions

Tobacco manufacturers have begun to introduce ST products in new forms using new marketing techniques. Product innovations such as portion pouches, dissolvable tablets, unique flavorings, and varying nicotine levels may make novel products more attractive to potential consumers. Internet-based marketing appears to be increasingly important to the diffusion of novel ST products. Changing social norms and denormalization of smoking may contribute to increased attractiveness of ST products in markets where smoking prevalence is declining. In particular, ST products are being marketed toward smokers as substitutes to use in situations where they cannot smoke. On the one hand, such developments may be positive for public health if they draw substantial numbers of smokers away permanently from cigarettes. On the other hand, novel products and marketing approaches have the potential to undermine public health efforts to the extent that they attract non-users and youth to adopt use or deter smoking cessation by encouraging dual use.

Understanding consumer perceptions and responses to novel products is important to predicting their likely public health impact. Evolving regulatory frameworks under the FDA and the WHO FCTC may also help define the effects of these novel products at the population level. The FDA has authority to allow the entry of novel products, potentially allow claims of exposure or risk reduction for these products, evaluate substantial equivalence for product modifications, and set product standards.

Given these authorities, it is essential to develop the scientific evidence base to support regulatory decisionmaking. Effective regulation of product advertising and promotion must focus on consumer perceptions of messaging and take into account the emergence of Internet-based advertising and the role of product packaging. Increased and improved monitoring of marketing practices in low- and middle-income countries will benefit these countries by yielding an evidence base about regulating ST marketing in those countries. Finally, tobacco control efforts may need to evolve with the changing tobacco market to maintain progress in reducing morbidity and mortality.

References

- 1. World Health Organization Study Group on Tobacco Product Regulation. Report on the scientific basis of tobacco product regulation. Third report of a WHO study group. WHO Technical Report Series 955. Geneva: World Health Organization; 2009. Available from:

 http://www.who.int/tobacco/global_interaction/tobreg/publications/tsr_955/en/index.html
- 2. Kozlowski LT. The determinants of tobacco use: cigarette smoking in the context of other forms of tobacco use. Can J Public Health. 1982 Jul–Aug;73(4):236–41.
- 3. Slade J. The tobacco epidemic: lessons from history. J Psychoactive Drugs. 1992 Apr–Jun;24(2):99–109.
- 4. Parker PM. The 2006–2011 world outlook for looseleaf chewing tobacco, snuff, and all chewing tobacco. San Diego: The ICON Group International; 2005.
- 5. Stanfill SB, Connolly GN, Zhang L, Jia LT, Henningfield JE, Richter P, et al. Global surveillance of oral tobacco products: total nicotine, unionised nicotine and tobacco-specific *N*-nitrosamines. Tob Control. 2011 May;20(3)e2. Epub 2010 Nov 25. doi: 10.1136/tc.2010.037465
- 6. Richter P, Hodge K, Stanfill S, Zhang L, Watson C. Surveillance of moist snuff: total nicotine, moisture, pH, un-ionized nicotine, and tobacco-specific nitrosamines. Nicotine Tob Res. 2008 Nov;10(11):1645–52.
- 7. Stepanov I, Hecht SS, Ramakrishnan S, Gupta PC. Tobacco-specific nitrosamines in smokeless tobacco products marketed in India. Int J Cancer. 2005 Aug 10;116(1):16–9.
- 8. Stepanov I, Jensen J, Hatsukami D, Hecht SS. New and traditional smokeless tobacco: comparison of toxicant and carcinogen levels. Nicotine Tob Res. 2008 Dec;10(12):1773–82.
- 9. McNeill A, Bedi R, Islam S, Alkhatib MN, West R. Levels of toxins in oral tobacco products in the UK. Tob Control. 2006 Feb;15(1):64–7.
- 10. Idris AM, Nair J, Ohshima H, Friesen M, Brouet I, Faustman EM, et al. Unusually high levels of carcinogenic tobacco-specific nitrosamines in Sudan snuff (toombak). Carcinogenesis. 1991 Jun;12(6):1115–8.
- 11. International Agency for Research on Cancer. Smokeless tobacco and some tobacco-specific *N*-nitrosamines. IARC monographs on the evaluation of carcinogenic risks to humans. Vol. 89. Lyon, France: World Health Organization, International Agency for Research on Cancer; 2007.
- 12. O'Connor RJ. Non-cigarette tobacco products: what have we learnt and where are we headed? Tob Control. 2012;21:181–90. doi: 10.1136/tobaccocontrol-2011-050281
- 13. Henningfield JE, Rose CA, Giovino GA. Brave new world of tobacco disease prevention: promoting dual tobacco-product use? Am J Prev Med. 2002 Oct;23(3):226–8.
- 14. Tomar SL. Epidemiologic perspectives on smokeless tobacco marketing and population harm. Am J Prev Med. 2007 Dec;33(Suppl 6):S387–97.
- 15. Kozlowski LT. Effect of smokeless tobacco product marketing and use on population harm from tobacco use: policy perspective for tobacco-risk reduction. Am J Prev Med. 2007 Dec;33(Suppl 6):S379–86.
- 16. Tomar SL, Fox BJ, Severson HH. Is smokeless tobacco use an appropriate public health strategy for reducing societal harm from cigarette smoking? Int J Environ Res Public Health. 2009 Jan;6(1):10–24.
- 17. Gartner CE, Hall WD, Vos T, Bertram MY, Wallace AL, Lim SS. Assessment of Swedish snus for tobacco harm reduction: an epidemiological modelling study. Lancet. 2007 Jun 16;369(9578):2010–4.
- 18. Mejia AB, Ling PM, Glantz SA. Quantifying the effects of promoting smokeless tobacco as a harm reduction strategy in the U.S.A. Tob Control. 2010 Aug;19(4):297–305.
- 19. Family Smoking Prevention and Tobacco Control Act. Pub. L. 111-31 (June 22, 2009). Available from: http://www.gpo.gov/fdsys/pkg/PLAW-111publ31/pdf/PLAW-111publ31.pdf
- 20. U.S. Food and Drug Administration. Guidance for industry: modified risk tobacco product applications: draft guidance. Rockville, MD: U.S. Food and Drug Administration; 2012.
- 21. Institute of Medicine, Board on Population Health and Public Health Practice. Scientific standards for studies on modified risk tobacco products. Washington, DC: National Academies Press; 2012.
- 22. Jobber D. Principles and practice of marketing, 4th ed. Maidenhead, England: McGraw-Hill, 2004.
- 23. Kotler P, Armstrong, G. Principles of marketing, 10th ed. Upper Saddle River, NJ: Pearson Education; 2004.
- Swedish Match. History of snus [Internet]. 2012. Available from: http://www.swedishmatch.com/en/Our-business/Snusand-snuff/History-of-snuff/

- 25. Ernster VL. Advertising and promotion of smokeless tobacco products. In: National Cancer Institute. Smokeless tobacco use in the United States. National Cancer Institute monograph 8. NIH publication no. 89-3055. Bethesda, MD: U.S. Department of Health and Human Services, National Institutes of Health, National Cancer Institute; 1989. p. 87–94.
- 26. Stepanov I, Biener L, Knezevich A, Nyman AL, Bliss R, Jensen J, et al. Monitoring tobacco-specific *N*-nitrosamines and nicotine in novel Marlboro and Camel smokeless tobacco products: findings from Round 1 of the New Product Watch. Nicotine Tob Res. 2012 Mar;14(3):274–81. Epub 2011 Oct 29.
- 27. Meyers M. R.J. Reynolds pulls dissolvable smokeless products from test markets; company must stop pushing tobacco products that entice kids. Campaign for Tobacco-Free Kids 2010 Dec 20. Available from: http://www.tobaccofreekids.org/press_releases/post/id_1309
- 28. Connolly GN. Dissolvable tobacco products: presentation to the Tobacco Product Scientific Advisory Committee, Food and Drug Administration. 22 July 2011. Available from:

 http://www.fda.gov/downloads/AdvisoryCommittees/CommitteesMeetingMaterials/TobaccoProductsScientificAdvisoryCommittee/UCM265329.pdf
- 29. Star Scientific, Inc. Materials submitted in connection with July 21–22, 2011 meeting of the Tobacco Products Scientific Advisory Committee (TPSAC) on dissolvable tobacco. Comments submitted to Food and Drug Administration Docket No. FDA-2010-N-0123; Impact of Dissolvable Tobacco Use on Public Health, July 22, 2010. Available from:
 - http://www.fda.gov/downloads/AdvisoryCommittees/CommitteesMeetingMaterials/TobaccoProductsScientificAdvisoryCommittee/UCM263306.pdf
- 30. U.S. Federal Trade Commission. Federal Trade Commission smokeless tobacco report for 2009 and 2010. Washington, DC: FTC; 2012. Available from: http://ftc.gov/os/2012/09/120921tobaccoreport.pdf
- 31. Mendoza-Baumgart MI, Tulunay OE, Hecht SS, Zhang Y, Murphy S, Le C, et al. Pilot study on lower nitrosamine smokeless tobacco products compared with medicinal nicotine. Nicotine Tob Res. 2007;9(12):1309–23.
- 32. Kotlyar M, Mendoza-Baumgart MI, Li ZZ, Pentel PR, Barnett BC, Feuer RM, et al. Nicotine pharmacokinetics and subjective effects of three potential reduced exposure products, moist snuff and nicotine lozenge. Tob Control. 2007;16(2):138–42.
- 33. Hatsukami DK, Lemmonds C, Zhang Y, Murphy SE, Le C, Carmella SG, et al. Evaluation of carcinogen exposure in people who used "reduced exposure" tobacco products. J Natl Cancer Inst. 2004 Jun 2;(96):844–52.
- 34. Carpenter MJ, Gray KM. A pilot randomized study of smokeless tobacco use among smokers not interested in quitting: changes in smoking behavior and readiness to quit. Nicotine Tob Res. 2010;12(2):136–43.
- 35. Hatsukami DK, Jensen J, Anderson A, Broadbent B, Allen S, Zhang Y, et al. Oral tobacco products: preference and effects among smokers. Drug Alcohol Depend. 2011 Nov;118(2–3):230–6.
- 36. O'Connor RJ, Norton KJ, Bansal-Travers M, Mahoney MC, Cummings KM, Borland R. U.S. smokers' reactions to a brief trial of oral nicotine products. Harm Reduct J. 2011 Jan 10;8(1):1.
- 37. Connolly GN. The marketing of nicotine addiction by one oral snuff manufacturer. Tob Control. 1995;4:73–9.
- 38. Tomar SL, Henningfield JE. Review of the evidence that pH is a determinant of nicotine dosage from oral use of smokeless tobacco. Tob Control. 1997 Sep;6(3):219–25.
- 39. Lauterbach JH, Bao M, Joza PJ, Rickert WS. Free-base nicotine in tobacco products. Part II. Determination of free-base nicotine in the aqueous extracts of smokeless tobacco products and the relevance of these findings to product design parameters. Regul Toxicol Pharmacol. 2011 Feb;59(1):8–18.
- 40. Henningfield JE, Fant RV, Tomar SL. Smokeless tobacco: an addicting drug. Adv Dent Res. 1997 Sep;11(3):330–5.
- 41. Alpert HR, Koh H, Connolly GN. Free nicotine content and strategic marketing of moist snuff tobacco products in the United States: 2000–2006. Tob Control. 2008 Oct;17(5):332–8.
- 42. Fant RV, Henningfield JE, Nelson RA, Pickworth WB. Pharmacokinetics and pharmacodynamics of moist snuff in humans. Tob Control. 1999;8:387–92.
- 43. Foulds J, Furberg H. Is low-nicotine Marlboro snus really snus? Harm Reduct J. 2008;5:9.
- 44. Carter LP, Stitzer ML, Henningfield JE, O'Connor RJ, Cummings KM, Hatsukami DK. Abuse liability assessment of tobacco products including potential reduced exposure products. Cancer Epidemiol Biomarkers Prev. 2009 Dec;18(12):3241–62.
- 45. Chen C, Isabelle LM, Pickworth WB, Pankow JF. Levels of mint and wintergreen flavorants: smokeless tobacco products vs. confectionery products. Food Chem Toxicol. 2010 Feb;48(2):755–63.

- 46. Rainey CL, Conder PA, Goodpaster JV. Chemical characterization of dissolvable tobacco products promoted to reduce harm. J Agric Food Chem. 2011 Mar 23;59(6):2745–51.
- 47. Hastings G, MacFadyen L. Smoking, branding, and the meaning of life. Tob Control. 1998 June;7(2):107–8.
- 48. Hastings G, MacFadyen L. A day in the life of an advertising man: review of internal documents from the UK tobacco industry's principal advertising agencies. BMJ. 2000 Aug 5;321(7257):366–71.
- 49. Pollay RW. Targeting youth and concerned smokers: evidence from Canadian tobacco industry documents. Tob Control. 2000;9:136–47.
- 50. Henningfield JE, Hatsukami DK, Zeller M, Peters E. Conference on abuse liability and appeal of tobacco products: conclusions and recommendations. Drug Alcohol Depend. 2011 Jul 1;116(1–3):1–7.
- 51. Nordgren P, Ramström L. Moist snuff in Sweden—tradition and evolution. Br J Addict. 1990 Sep;85(9):1107–12.
- 52. Henningfield JE, Fagerstrom K. Swedish Match Company, Swedish snus and public health: a harm reduction experiment in progress? Tob Control. 2001 Sep;10(3):253–7.
- 53. Connolly GN, Winn DM, Hecht SS, Henningfield JE, Walker B Jr, Hoffmann D. The reemergence of smokeless tobacco. N Engl J Med. 1986 Apr 17;314(16):1020–7.
- 54. Giovino GA, Schooley MW, Zhu BP, Chrismon JH, Tomar SL, Peddicord JP, et al. Surveillance for selected tobacco-use behaviors—United States, 1900–1994. MMWR CDC Surveill Summ. 1994 Nov 18;43(3):1–43.
- 55. Tomar SL, Giovino GA, Eriksen MP. Smokeless tobacco brand preference and brand switching among US adolescents and young adults. Tob Control. 1995;4(1):67–72.
- 56. Mejia AB, Ling PM. Tobacco industry consumer research on smokeless tobacco users and product development. Am J Public Health. 2010 Jan;100(1):78–87.
- 57. Curry LE, Pederson LL, Stryker JE. The changing marketing of smokeless tobacco in magazine advertisements. Nicotine Tob Res. 2011 July;13(7):540–7. Epub 2011 Mar 24.
- 58. Hatsukami DK, Henningfield JE, Kotlyar M. Harm reduction approaches to reducing tobacco-related mortality. Annu Rev Publ Health. 2004;25:377–95.
- 59. Carpenter CM, Connolly GN, Ayo-Yusuf OA, Wayne GF. Developing smokeless tobacco products for smokers: an examination of tobacco industry documents. Tob Control. 2009 Feb;18(1):54–9.
- 60. Wakefield M, Morley C, Horan JK, Cummings KM. The cigarette pack as image: new evidence from tobacco industry documents. Tob Control. 2002 Mar;11(Suppl 1):i73–80.
- 61. Keller KL, Lehmann DR. Brands and branding: research findings and future priorities. Market Sci. 2006;25(6):740–59.
- 62. Swedish Match. Vertigo—a snus for women, by women [press release]. Stockholm: Swedish Match; 2008 Feb 5. Available from: http://www.swedishmatch.com/en/Media/Pressreleases/Press-releases/Other/Vertigo--a-snus-for-women-by-women/
- 63. Substance Abuse and Mental Health Services Administration. Results from the 2009 National Survey on Drug Use and Health. Volume I. Summary of national findings. NSDUH series H-38A. HHS publication no. SMA 10-4586. Rockville, MD: SAMHSA, Office of Applied Studies; 2010. Available from: http://www.samhsa.gov/data/2k9/2k9Resultsweb/web/2k9results.pdf
- 64. Biener L, Bogen K. Receptivity to Taboka and Camel snus in a U.S. test market. Nicotine Tob Res. 2009 Oct;11(10):1154–9.
- 65. Biener L, McCausland K, Curry L, Cullen J. Prevalence of trial of snus products among adult smokers. Am J Public Health. 2011 Oct;101(10):1874–6. Epub 2011 Feb 17. doi: 10.2105/AJPH.2010.200097
- 66. Centers for Disease Control and Prevention. State-specific prevalence of cigarette smoking and smokeless tobacco use among adults—United States, 2009. MMWR Morb Mortal Wkly Rep. 2010 Nov 5;59(43):1400–6. Available from: http://www.cdc.gov/mmwr/preview/mmwrhtml/mm5943a2.htm
- 67. International Institute for Population Sciences, Ministry of Health and Family Welfare, Government of India. Global Adult Tobacco Survey India (GATS India), 2009–2010. New Delhi: Ministry of Health and Family Welfare; Mumbai: International Institute for Population Sciences; 2010. Available from: http://www.segro.who.int/LinkFiles/Regional Tobacco Surveillance System GATS India.pdf
- 68. Peer N, Bradshaw D, Laubscher R, Steyn K. Trends in adult tobacco use from two South African Demographic and Health Surveys conducted in 1998 and 2003. S Afr Med J. 2009;99(10);744–9.
- 69. Cummings KM, Morley CP, Horan JK, Steger C, Leavell NR. Marketing to America's youth: evidence from corporate documents. Tob Control. 2002;11:i5–17.
- 70. Perry CL. The tobacco industry and underage youth smoking: tobacco industry documents from the Minnesota litigation. Arch Pediatr Adolesc Med. 1999 Sep;153(9):935–41.

- 71. Morrison MA, Krugman DM, Park P. Under the radar: smokeless tobacco advertising in magazines with substantial youth readership. Am J Public Health. 2008 Mar;98(3):543–8.
- 72. DiFranza JR, Sweet M, Savageau JA, Ursprung WWS. The assessment of tobacco dependence in young users of smokeless tobacco. Tob Control. 2012;21:471–6. Epub 2011 June 28. doi: 10.1136/tc.2011.043810
- 73. Post A, Gilljam H, Rosendahl I, Bremberg S, Galanti MR. Symptoms of nicotine dependence in a cohort of Swedish youths: a comparison between smokers, smokeless tobacco users and dual tobacco users. Addiction. 2010 Apr;105(4):740–6. Epub 2010 Feb 9.
- 74. R. J. Reynolds Tobacco Company. Research and findings on dissolvable tobacco products: executive summary. Written submission to the Tobacco Products Scientific Advisory Committee meeting concerning the nature and impact of the use of dissolvable tobacco products on the public health; Docket No. FDA-2011-D-0125; 2011 Jul 5. Available from:
 - http://www.fda.gov/downloads/AdvisoryCommittees/CommitteesMeetingMaterials/TobaccoProductsScientificAdvisoryCommittee/UCM263305.pdf
- 75. Callery WE, Hammond D, O'Connor RJ, Fong GT. The appeal of smokeless tobacco products among young Canadian smokers: the impact of pictorial health warnings and relative risk messages. Nicotine Tob Res. 2011;13(5):373–83.
- 76. Rosendahl K, Galanti M, Gilljam H. Trajectories of smokeless tobacco use and of cigarette smoking in a cohort of Swedish adolescents: differences and implications. Nicotine Tob Res. 2008 Jun;10(6):1021–7.
- 77. Galanti MR, Rosendahl I, Wickholm S. The development of tobacco use in adolescence among "snus starters" and "cigarette starters": an analysis of the Swedish "BROMS" cohort. Nicotine Tob Res. 2008 Feb;10(2):315–23.
- 78. Ramström LM, Foulds J. Role of snus in initiation and cessation of tobacco smoking in Sweden. Tob Control. 2006 Jun;15(3):210–4.
- 79. Furberg H, Bulik CM, Lerman C, Lichtenstein P, Pedersen NL, Sullivan PF. Is Swedish snus associated with smoking initiation or smoking cessation? Tob Control. 2005 Dec;14(6):422–4.
- 80. Severson HH, Forrester KK, Biglan A. Use of smokeless tobacco is a risk factor for cigarette smoking. Nicotine Tob Res. 2007 Dec;9(12):1331–7.
- 81. Tomar SL. Is use of smokeless tobacco a risk factor for cigarette smoking? The U.S. experience. Nicotine Tob Res. 2003 Aug;5(4):561–9.
- 82. Haddock CK, Weg MV, DeBon M, Klesges RC, Talcott GW, Lando H, et al. Evidence that smokeless tobacco use is a gateway for smoking initiation in young adult males. Prev Med. 2001 Mar;32(3):262–7.
- 83. Timberlake, DS. Are smokers receptive to using smokeless tobacco as a substitute? Prev Med. 2009;49(2–3):229–32.
- 84. Kozlowski LT, O'Connor RJ, Edwards BQ, Flaherty BP. Most smokeless tobacco use is not a causal gateway to cigarettes: using order of product use to evaluate causation in a national U.S. sample. Addiction. 2003 Aug;98(8):1077–85.
- 85. O'Connor RJ, Flaherty BP, Quinio Edwards B, Kozlowski LT. Regular smokeless tobacco use is not a reliable predictor of smoking onset when psychosocial predictors are included in the model. Nicotine Tob Res. 2003 Aug;5(4):535–43.
- 86. Rosendahl KI, Galanti MR, Gilljam H, Ahlbom A. Smoking mothers and snuffing fathers: behavioural influences on youth tobacco use in a Swedish cohort. Tob Control. 2003 Mar;12(1):74–8.
- 87. Choi K, Fabian L, Mottey N, Corbett A, Forster J. Young adults' favorable perceptions of tobacco products, and electronic cigarettes: findings from a focus group study. Am J Public Health. 2012;102:2088–93.
- 88. Timberlake DS, Pechmann C, Tran SY, Au V. A content analysis of Camel snus advertisements in print media. Nicotine Tob Res. 2011;13(6):431–9.
- 89. Slade J. The pack as advertisement. Tob Control. 1997 Sep;6(3):169–70.
- 90. Pollay RW, Dewhirst T. The dark side of marketing seemingly "light" cigarettes: successful images and failed fact. Tob Control. 2002 Mar;11(Suppl 1):i18–31.
- 91. Kozlowski LT. Some lessons from the history of American tobacco advertising and its regulations in the 20th century. In: Ferrence R, Slade J, Room R, Pope M, editors. Nicotine and public health. Washington, DC: American Public Health Association; 2000. p. 17–35.
- 92. Alechnowicz K, Chapman S. The Philippine tobacco industry: "the strongest tobacco lobby in Asia." Tob Control. 2004 Dec;13(Suppl 2):ii71–8.
- 93. Freeman B, Chapman S. Open source marketing: Camel cigarette brand marketing in the "Web 2.0" world. Tob Control. 2009 Jun;18(3):212–7.

- 94. Lewis MJ, Wackowski O. Dealing with an innovative industry: a look at flavored cigarettes promoted by mainstream brands. Am J Public Health. 2006;96(2):244–51.
- 95. Nassauer S. Art in aisle 5: barcodes enter Expressionist period. The Wall Street Journal. 22 June 2011. Available from: http://online.wsj.com/article/SB10001424052702303823104576391973120779678.html
- 96. Kaitaki AM, Kaitaki JG. Stealth marketing: how to reach consumers surreptitiously. Calif Manage Rev. 2004;46(4):6–22.
- 97. Martin KD, Smith NC. Commercializing social interaction: the ethics of stealth marketing. J Public Policy Mark. 2008;27(1):45–56.
- 98. Elkin L, Thomson G, Wilson N. Connecting world youth with tobacco brands: YouTube and the Internet policy vacuum on Web 2.0. Tob Control. 2010 Oct;19(5):361–6.
- 99. Freeman B, Chapman S. Gone viral? Heard the buzz? A guide for public health practitioners and researchers on how Web 2.0 can subvert advertising restrictions and spread health information. J Epidemiol Community Health. 2008;62(9):778–82.
- 100. Freeman B, Chapman S. British American Tobacco on Facebook: undermining Article 13 of the global World Health Organization Framework Convention on Tobacco Control. Tob Control. 2010 Jun;19(3):e1–9.
- 101. Seidenberg AB, Rees VW, Connolly GN. Swedish Match marketing on YouTube. Tob Control. 2010 Dec;19(6):512–3.
- 102. Kim K, Paek HJ, Lynn J. A content analysis of smoking fetish videos on YouTube: regulatory implications for tobacco control. Health Commun. 2010;25(2):97–106.
- 103. Wackowski OA, Lewis MJ, Delnevo CD. Qualitative analysis of Camel snus' website message board—users' product perceptions, insights and online interactions. Tob Control. 2011 Mar;20(2):e1.
- 104. TrinketsandTrash.org. The online surveillance systems and archive of tobacco products and marketing materials [Internet database] [cited 2012 July 25]. University of Medicine and Dentistry of New Jersey, School of Public Health. Available from: http://www.trinketsandtrash.org/
- 105. Rodu B, Godshall WT. Tobacco harm reduction: an alternative cessation strategy for inveterate smokers. Harm Reduct J. 2006;3:37.
- 106. Rodu B. An alternative approach to smoking control. Am J Med Sci. 1994 Jul; 308(1):32–4.
- 107. Lund KE, Scheffels J, McNeill A. The association between use of snus and quit rates for smoking: results from seven Norwegian cross-sectional studies. Addiction. 2011 Jan;106(1):162–7.
- 108. Lund KE, McNeill A, Scheffels J. The use of snus for quitting smoking compared with medicinal products. Nicotine Tob Res. 2010 Aug;12(8):817–22.
- 109. Stenbeck M, Hagquist C, Rosén M. The association of snus and smoking behaviour: a cohort analysis of Swedish males in the 1990s. Addiction. 2009 Sep;104(9):1579–85.
- 110. Gilljam H, Galanti MR; Swedish Cancer Society; Pharmacia AB. Role of snus (oral moist snuff) in smoking cessation and smoking reduction in Sweden. Addiction. 2003 Sep;98(9):1183–9.
- 111. Fernö O. Conversation with Ove Fernö. Addiction. 1994;89(10):1215–26.
- 112. Rodu B, Phillips CV. Switching to smokeless tobacco as a smoking cessation method: evidence from the 2000 National Health Interview Survey. Harm Reduct J. 2008 May 23;5:18.
- 113. Zhu SH, Wang JB, Hartman A, Zhuang Y, Gamst A, Gibson JT, et al. Quitting cigarettes completely or switching to smokeless tobacco: do U.S. data replicate the Swedish results? Tob Control. 2009 Apr;18(2):82–7.
- 114. Klesges RC, Sherrill-Mittleman D, Ebbert JO, Talcott GW, Debon M. Tobacco use harm reduction, elimination, and escalation in a large military cohort. Am J Public Health. 2010 Dec;100(12):2487–92.
- 115. Bowman, J. Chewing tobacco outlawed. Arabian Business. 2008 May 19 [cited 2012 Oct 10]. Available from: http://www.arabianbusiness.com/chewing-tobacco-outlawed-49783.html
- 116. Bates C, Fagerström K, Jarvis MJ, Kunze M, McNeill A, Ramström L. European Union policy on smokeless tobacco: a statement in favour of evidence based regulation for public health. Tob Control. 2003 Dec;12(4):360–7.
- 117. Scientific Committee on Emerging and Newly Identified Health Risks (SCENIHR). Health effects of smokeless tobacco products. Brussels: European Commission; 2008. Available from: http://ec.europa.eu/health/ph_risk/committees/04_scenihr/docs/scenihr_o_013.pdf
- 118. Ayo-Yusuf OA, Swart TJ, Pickworth WB. Nicotine delivery capabilities of smokeless tobacco products and implications for control of tobacco dependence in South Africa. Tob Control. 2004 Jun;13(2):186–9.
- 119. Cummings KM, Hyland A, Lewit E, Shopland D. Use of discount cigarettes by smokers in 20 communities in the United States, 1988–1993. Tob Control. 1997;6(Suppl 2):S25–30.

- 120. Licht AS, Hyland AJ, O'Connor RJ, Chaloupka FJ, Borland R, Fong GT, et al. Socio-economic variation in price minimizing behaviors: findings from the International Tobacco Control (ITC) Four Country Survey. Int J Environ Res Public Health. 2011 Jan;8(1):234–52.
- 121. Cummings KM, Hyland A, Lewit E, Shopland D. Discrepancies in cigarette brand sales and adult market share: are new teen smokers filling the gap? Tob Control. 1997;6(Suppl 2):S38–43.
- 122. Cummings KM, Hyland A, Pechacek TF, Orlandi M, Lynn WR. Comparison of recent trends in adolescent and adult cigarette smoking behaviour and brand preferences. Tob Control. 1997;6(Suppl 2):S31–7.
- 123. Kaufman NJ, Castrucci BC, Mowery P, Gerlach KK, Emont S, Orleans CT. Changes in adolescent cigarette-brand preference, 1989 to 1996. Am J Health Behav. 2004 Jan–Feb;28(1):54–62.
- 124. Centers for Disease Control and Prevention. Cigarette brand preference among middle and high school students who are established smokers—United States, 2004 and 2006. MMWR Morb Mortal Wkly Rep. 2009 Feb 13;58(5):112–5.
- 125. Slater S, Giovino G, Chaloupka F. Surveillance of tobacco industry retail marketing activities of reduced harm products. Nicotine Tob Res. 2008 Jan;10(1):187–93.
- 126. Lammers BH. The effect of free samples on immediate consumer purchase. J Consum Mark. 1991;8(2):31–7.
- 127. Rogers JD, Biener L, Clark PI. Test marketing of new smokeless tobacco products in four U.S. cities. Nicotine Tob Res. 2010 Jan;12(1):69–72.
- 128. Du RY, Kamakura WA. Measuring contagion in the diffusion of consumer packaged goods. J Marketing Res. 2011;48:28–47.
- 129. Bansal MA, Cummings KM, Hyland A, Giovino GA. Stop-smoking medications: who uses them, who misuses them, and who is misinformed about them? Nicotine Tob Res. 2004 Dec;6(Suppl 3):S303–10.
- 130. Borland R, Cooper J, McNeill A, O'Connor R, Cummings KM. Trends in beliefs about the harmfulness and use of stop-smoking medications and smokeless tobacco products among cigarette smokers: findings from the ITC fourcountry survey. Harm Reduct J. 2011;8:21.
- 131. Smith SY, Curbow B, Stillman FA. Harm perception of nicotine products in college freshmen. Nicotine Tob Res. 2007 Sep;9(9):977–82.
- 132. Rodu B. The scientific foundation for tobacco harm reduction, 2006–2011. Harm Reduct J. 2011;8:19.
- 133. Heavner KK, Rosenberg Z, Phillips CV. Survey of smokers' reasons for not switching to safer sources of nicotine and their willingness to do so in the future. Harm Reduct J. 2009;6:14.
- 134. Wilson N, Borland R, Weerasekera D, Edwards R, Russell M. Smoker interest in lower harm alternatives to cigarettes: national survey data. Nicotine Tob Res. 2009 Dec;11(12):1467–73.
- 135. Gartner CE, Jimenez-Soto EV, Borland R, O'Connor RJ, Hall WD. Are Australian smokers interested in using low-nitrosamine smokeless tobacco for harm reduction? Tob Control. 2010 Dec;19(6):451–6.
- 136. Shiffman S, Ferguson SG, Rohay J, Gitchell JG. Perceived safety and efficacy of nicotine replacement therapies among U.S. smokers and ex-smokers: relationship with use and compliance. Addiction. 2008 Aug;103(8):1371–8.
- 137. Ajzen I. The theory of planned behavior. Organ Behav Hum Decis Process. 1991;50:179–211.
- 138. Bell K, McCullough L, Salmon A, Bell J. "Every space is claimed": smokers' experiences of tobacco denormalisation. Sociol Health Illn. 2010 Sep;32(6):914–29.
- 139. Stuber J, Galea S, Link BG. Smoking and the emergence of a stigmatized social status. Soc Sci Med. 2008 Aug;67(3):420–30.
- 140. Ritchie D, Amos A, Martin C. "But it just has that sort of feel about it, a leper"—stigma, smoke-free legislation and public health. Nicotine Tob Res. 2010 Jun;12(6):622–9.